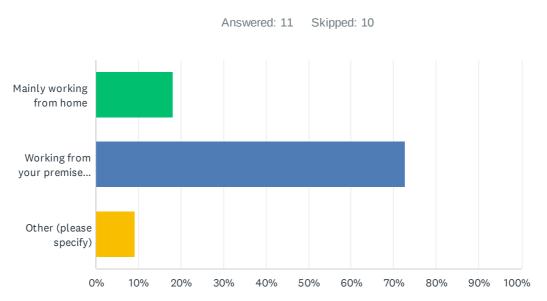


### Q1 Do you employ other people?

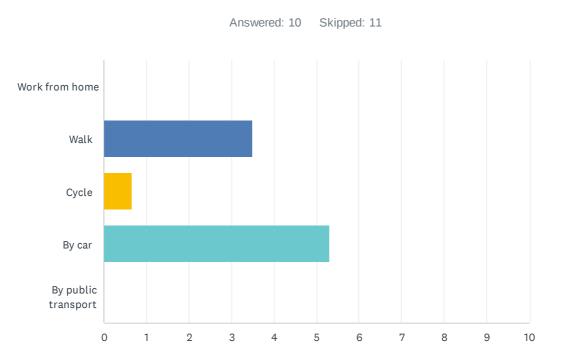
ANSWER CHOICES	RESPONSES	
Yes	47.62%	10
No - please go to Question 5	52.38%	11
TOTAL		21



### Q2 Where are your staff usually based?

ANSWER CHOICES		RESPON	SES	
Mainly working from home				2
Working from your premises in Pembury				8
Other (please specify)		9.09%		1
TOTAL				11
#	OTHER (PLEASE SPECIFY)		DATE	
1	Visit customers homes		8/4/2021 11:52 AM	

# Q3 How many of your staff travel to your business premises in the following ways? (please add in a number of staff against each relevant option)



ANSWER CHOICES	AVERAGE NUMBER		TOTAL NUMBER	RESPONSES
Work from home		0	0	2
Walk		4	21	6
Cycle		1	2	3
By car		5	53	10
By public transport		0	0	2
Total Respondents: 10				

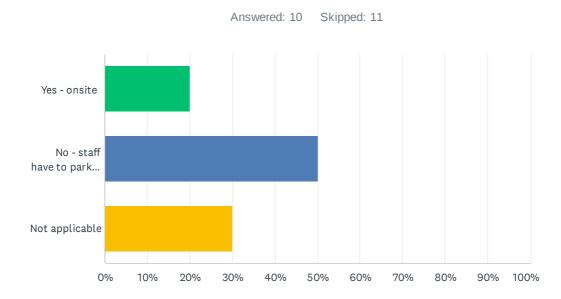
#	WORK FROM HOME	DATE
1	0	10/8/2021 2:45 PM
2	0	8/3/2021 1:46 PM
#	WALK	DATE
1	15	11/8/2021 11:53 AM
2	1	11/8/2021 11:49 AM
3	1	11/8/2021 11:47 AM
4	0	10/8/2021 2:45 PM
5	0	8/3/2021 1:46 PM
6	4	8/3/2021 1:18 PM
#	CYCLE	DATE
1	1	11/8/2021 11:47 AM
2	1	10/8/2021 2:45 PM

#### Pembury Local Businesses Survey

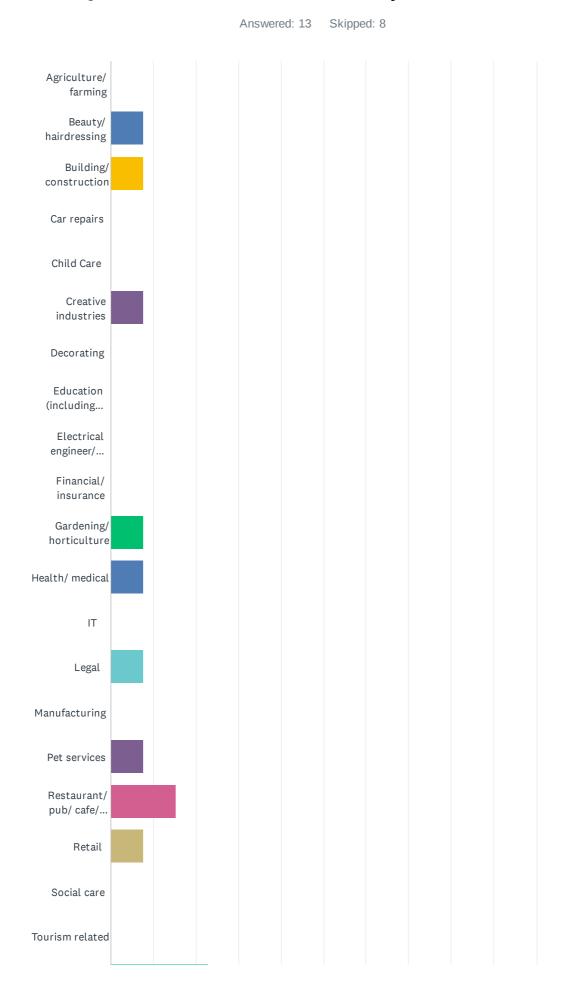
#### SurveyMonkey

3	0	8/3/2021 1:46 PM
#	BY CAR	DATE
1	20	11/8/2021 11:53 AM
2	10	11/8/2021 11:49 AM
3	6	11/8/2021 11:47 AM
4	3	11/8/2021 11:44 AM
5	3	11/8/2021 11:39 AM
6	3	11/8/2021 11:27 AM
7	3	10/8/2021 2:45 PM
8	1	8/4/2021 11:52 AM
9	0	8/3/2021 1:46 PM
10	4	8/3/2021 1:18 PM
#	BY PUBLIC TRANSPORT	DATE
1	0	10/8/2021 2:45 PM
2	0	8/3/2021 1:46 PM

# Q4 For staff accessing your premises by car, do you have access to sufficient parking spaces for your staff?

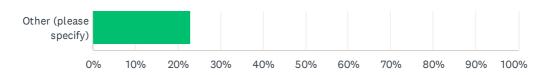


ANSWER CHOICES	RESPONSES	
Yes - onsite	20.00%	2
No - staff have to park elsewhere in parish	50.00%	5
Not applicable	30.00%	3
TOTAL		10



Q5 Which sector best describes your business?

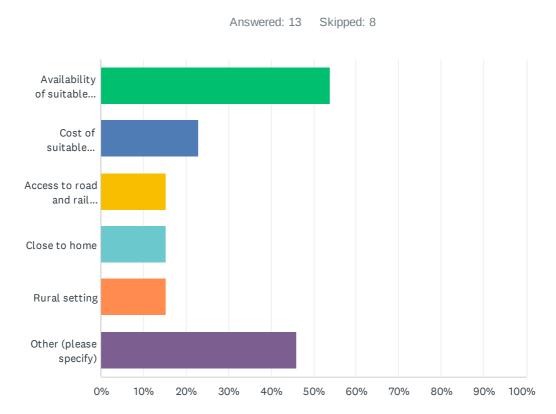
#### Pembury Local Businesses Survey



ANSWER CHOICES	RESPONSES	
Agriculture/ farming	0.00%	0
Beauty/ hairdressing	7.69%	1
Building/ construction	7.69%	1
Car repairs	0.00%	0
Child Care	0.00%	0
Creative industries	7.69%	1
Decorating	0.00%	0
Education (including tutoring)	0.00%	0
Electrical engineer/ electrician	0.00%	0
Financial/ insurance	0.00%	0
Gardening/ horticulture	7.69%	1
Health/ medical	7.69%	1
IT	0.00%	0
Legal	7.69%	1
Manufacturing	0.00%	0
Pet services	7.69%	1
Restaurant/ pub/ cafe/ catering	15.38%	2
Retail	7.69%	1
Social care	0.00%	0
Tourism related	0.00%	0
Other (please specify)	23.08%	3
TOTAL		13

#	OTHER (PLEASE SPECIFY)	DATE
1	Estate Agents	11/8/2021 11:43 AM
2	Funeral Director	11/8/2021 11:31 AM
3	Research	8/3/2021 1:47 PM

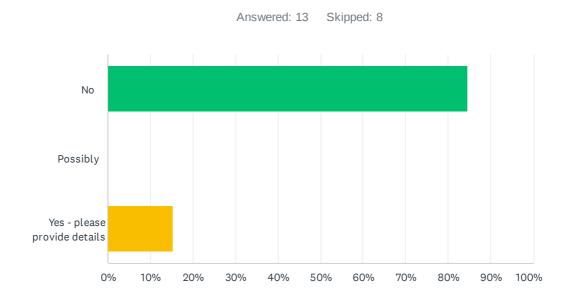
# Q6 What were the attractions of setting up a business in Pembury? (tick all that apply)



ANSWER CHOICES	RESPONSES	
Availability of suitable premises	53.85%	7
Cost of suitable premises	23.08%	3
Access to road and rail network	15.38%	2
Close to home	15.38%	2
Rural setting	15.38%	2
Other (please specify)	46.15%	6
Total Respondents: 13		

#	OTHER (PLEASE SPECIFY)	DATE
1	Only law firm for local residents & surrounding villages	11/8/2021 11:52 AM
2	Large Village, popular & desirable	11/8/2021 11:43 AM
3	No other vet practice in Pembury; a large number of existing clients in Pembury - reducing the need for them to travel to our Southborough clinic for care. Large pet population in Pembury requiring veterinary provision.	10/8/2021 3:01 PM
4	Work from home	10/5/2021 10:59 PM
5	Na	8/4/2021 11:55 AM
6	Work from hone	8/3/2021 1:47 PM

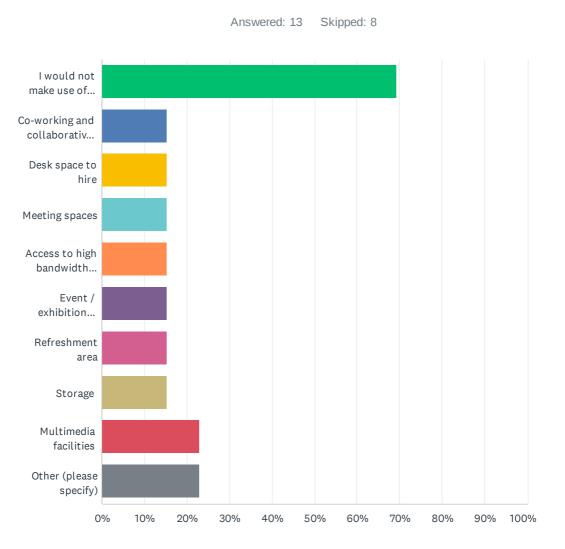
# Q7 Are you likely to require new business premises in the parish in the next 3-5 years?



ANSWE	ER CHOICES	RESPONSES	
No		84.62%	11
Possibl	ly	0.00%	0
Yes - pl	lease provide details	15.38%	2
TOTAL			13
#	YES - PLEASE PROVIDE DETAILS		DATE
1	No. Expension into the next door building upday or		11/0/2021 11:52 414

1	No - Expansion into the next door building underway.	11/8/2021 11:52 AM
2	We intend to apply for planning permission to develop our current site.	10/8/2021 3:01 PM

Q8 The increase in remote working has led to some villages introducing a remote working hub, which could be a shared space with facilities such as desks, printers, wifi, cafe area, meeting rooms etc. To what extent would you support the following in such a hub in Pembury? (tick all that apply)

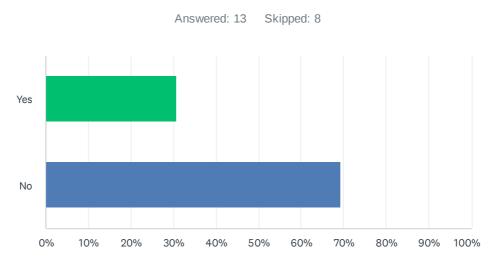


#### Pembury Local Businesses Survey

#### SurveyMonkey

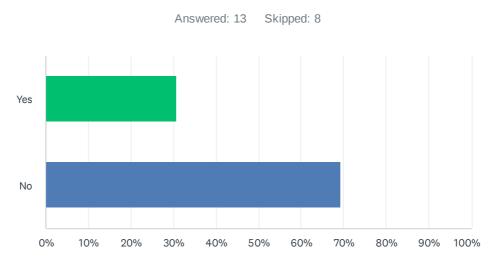
ANSWER CHOICES		RESPONSES	;	
I would not make use of such a hub		69.23%		9
Co-working	and collaborative space	15.38%		2
Desk spac	e to hire	15.38%		2
Meeting sp	aces	15.38%		2
Access to	high bandwidth internet	15.38%		2
Event / exhibition space		15.38%		2
Refreshment area		15.38%		2
Storage		15.38%		2
Multimedia facilities		23.08%		3
Other (please specify)		23.08%		3
Total Respondents: 13				
#	OTHER (PLEASE SPECIFY)		DATE	
1	none of the above		11/8/2021 11:52 AM	
2	Great Idea Though		11/8/2021 11:43 AM	
3	Na		8/4/2021 11:55 AM	

### Q9 Does your business suffer from problems with broadband?



ANSWER CHOICES	RESPONSES	
Yes	30.77%	4
No	69.23%	9
TOTAL		13

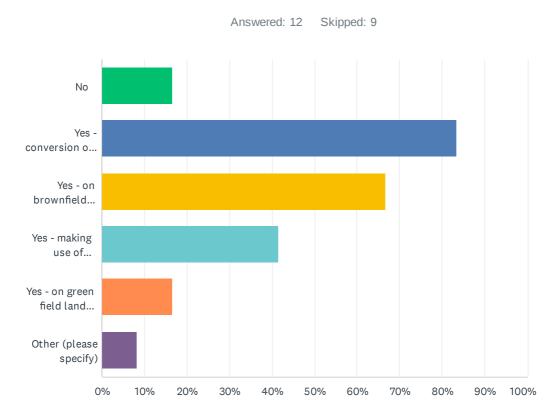
### Q10 Does your business suffer from issues with mobile phone signals?



ANSWER CHOICES	RESPONSES	
Yes	30.77%	4
No	69.23%	9
TOTAL	13	3

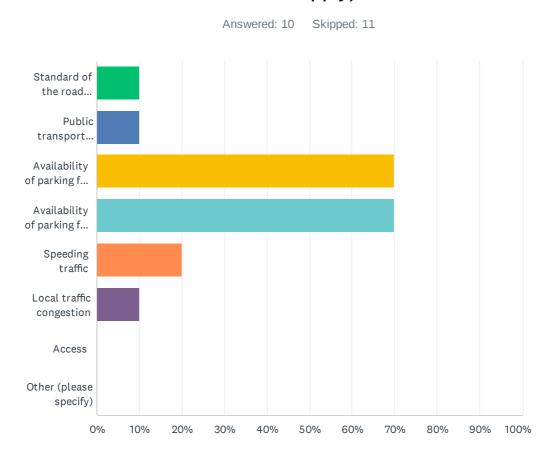
supported

### Q11 Should more land be available to support employment locally and if so, where? (tick all that apply)



ANSWER	CHOICES	RES	PONSES	
No		16.6	7%	2
Yes - conv	ersion of existing buildings	83.33%		10
Yes - on b	rownfield sites (previously developed land)	66.6	7%	8
Yes - making use of redundant farm buildings		41.6	7%	5
Yes - on green field land (previously undeveloped)		16.6	7%	2
Other (please specify)		8.33	%	1
Total Resp	ondents: 12			
#	OTHER (PLEASE SPECIFY)		DATE	
1	More parking would be required to reduce -ve impact on the village & help businesses to	be	11/8/2021 11:43 AM	1

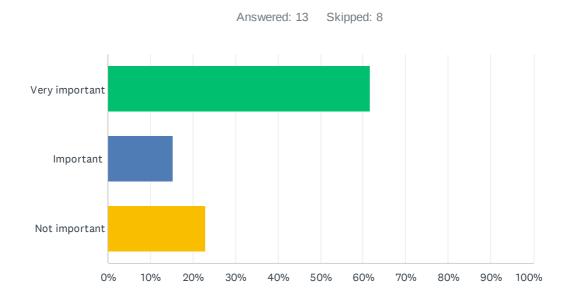
# Q12 Do any of the following transport issues affect your business? (tick all that apply)



Standard of the road network10.00%1Public transport timetabling10.00%1Availability of parking for staff70.00%7Availability of parking for visitors70.00%7Speeding traffic20.00%2Local traffic congestion10.00%1Access0.00%0Other (please specify)0.00%0	ANSWER CHOICES	RESPONSES	
Availability of parking for staff70.00%7Availability of parking for visitors70.00%7Speeding traffic20.00%2Local traffic congestion10.00%1Access0.00%0	Standard of the road network	10.00%	1
Availability of parking for staff70.00%7Availability of parking for visitors70.00%7Speeding traffic20.00%2Local traffic congestion10.00%1Access0.00%0	Public transport timetabling	10.00%	1
Speeding traffic 20.00% 2   Local traffic congestion 10.00% 1   Access 0.00% 0	Availability of parking for staff	70.00%	7
Speeding traine Local traffic congestion 1   Local traffic congestion 10.00% 1   Access 0.00% 0	Availability of parking for visitors	70.00%	7
Access 0.00% 0	Speeding traffic	20.00%	2
	Local traffic congestion	10.00%	1
Other (please specify) 0.00% 0	Access	0.00%	0
	Other (please specify)	0.00%	0
Total Respondents: 10	Total Respondents: 10		

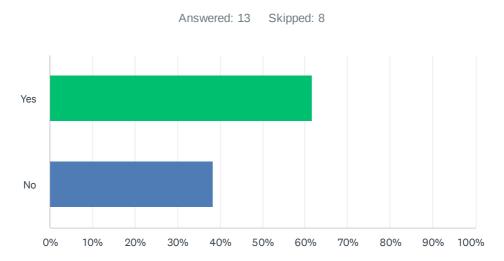
#	OTHER (PLEASE SPECIFY)	DATE
	There are no responses.	

### Q13 How important for your business is the quality of the local environment and surrounding countryside?



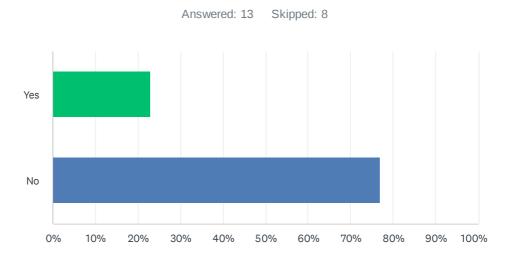
ANSWER CHOICES	RESPONSES	
Very important	61.54%	8
Important	15.38%	2
Not important	23.08%	3
TOTAL		13

# Q14 Would you like to be kept informed about progress on the neighbourhood plan?



ANSWER CHOICES	RESPONSES	
Yes	61.54%	8
No	38.46%	5
TOTAL		13

# Q15 Would you be interested in attending a breakfast meeting to discuss local business in Pembury?



ANSWER CHOICES	RESPONSES	
Yes	23.08%	3
No	76.92%	10
TOTAL		13